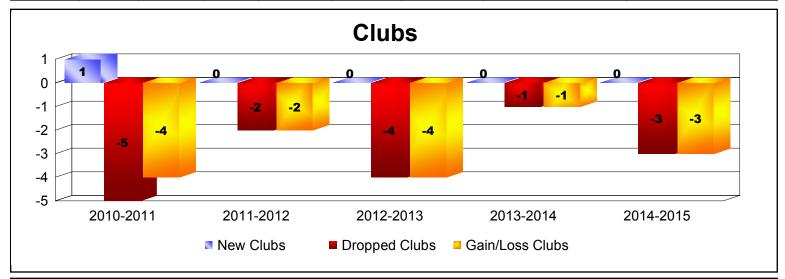
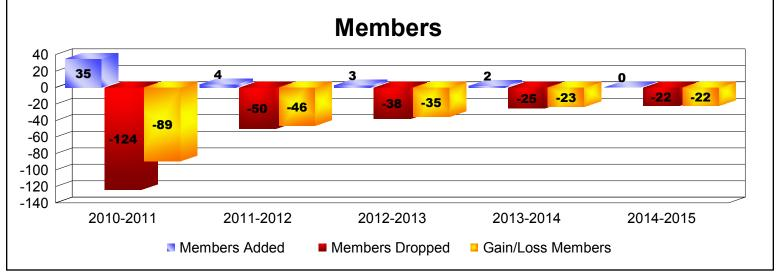
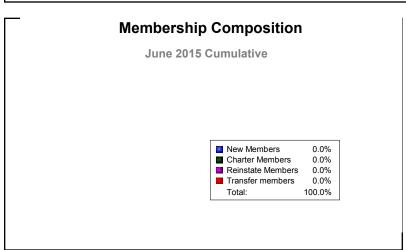
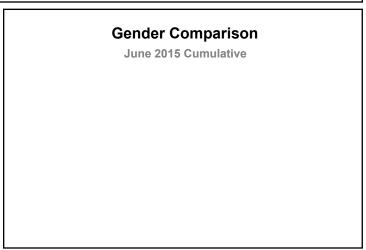
**Disbanded Districts**As of June 2015 Cumulative

Year	New Clubs	Dropped Clubs	Gain/ Loss Clubs	New Members	Charter Members	Reinstate Members	Transfer Members	Total Member Added	Total Members Dropped	Gain/ Loss Members
2010-2011	1	-5	-4	6	27	2	0	35	-124	-89
2011-2012	0	-2	-2	2	0	1	1	4	-50	-46
2012-2013	0	-4	-4	2	0	0	1	3	-38	-35
2013-2014	0	-1	-1	1	1	0	0	2	-25	-23
2014-2015	0	-3	-3	0	0	0	0	0	-22	-22
Average	0	-3	-3	2	6	1	0	9	-52	-43









MBR0065 Page 1 of 1 7/23/2015 9:08:01AM